

SP (NF) T41180

© OCR 2007 [L/103/3769]

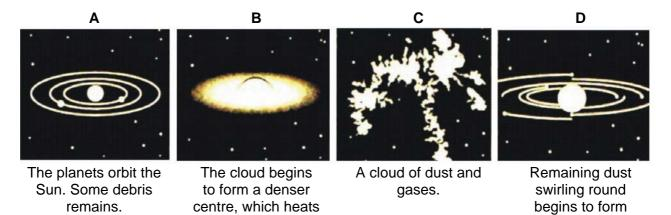
OCR is an exempt Charity

[Turn over

Answer all the questions.

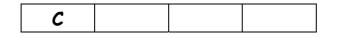
1 The diagram below shows stages **A**, **B**, **C** and **D** in the formation of our solar system.

They are not in the correct order.



(a) Fill in the boxes to show the correct order.

The first one has been done for you.



up as it contracts.

[2]

planets.

(b) Which element is the main source of the Sun's energy?

Put a tick (\checkmark) in the correct box.

carbon	
helium	
hydrogen	
oxygen	
uranium	

[1]

(c) Name the **process** that provides the Sun's energy.

answer [1]

(d) How long ago did the Solar system form?Put a tick (✓) in the correct box.

 1 thousand million years

 3 thousand million years

 5 thousand million years

 7 thousand million years

 14 thousand million years

[1]

[Total: 5]

2 This diagram shows the seafloor around an oceanic ridge.

continent oceanic crust upper mantle upper magma

The arrows on the diagram indicate movement.

Around 50 years ago it was discovered that the seafloor is spreading, causing the continents to move further apart.

(a) Seafloor spreading is caused by movement in one of the Earth's layers. Which layer?

answer [1]

(b) How far does a typical seafloor spread in 50 years?

Put a (ring) around the correct answer in the list below.

50 km 500 m 5 m 50 cm 50 mm

[1]



(c) Here are some statements about seafloor spreading. Some provide **data**, the others are explanations.

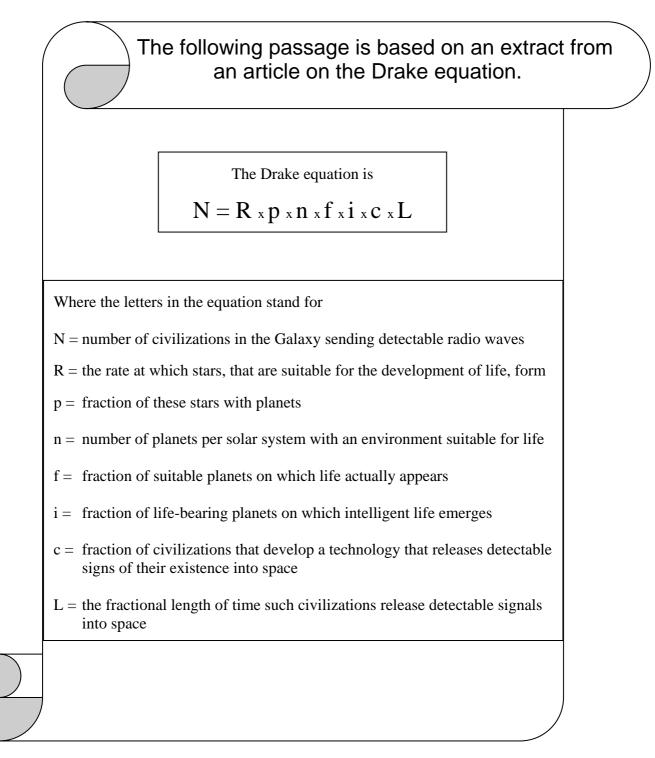
Choose which statements are **data** by putting a **D** in the correct boxes.

Seafloor spreading makes continents move apart.	
There is a chain of mountains under the Atlantic Ocean.	
There is a pattern of magnetic stripes in the rocks on either side of the oceanic ridge.	
Magnetic stripes form when hot magma solidifies.	

[2]

[Total: 4]

3 In 1961, Dr Frank Drake developed an equation to estimate the number of intelligent, communicating civilizations there are in our galaxy.



Source: written by Lynda Dunlop as part of a Gatsby Teacher Fellowship

(ii) Why is there such a wide range in the possible values for N?

Put ticks (\checkmark) in the boxes next to the two **best** answers in the list below.

There are too few scientists working on the	
problem.	

The scientists working on the problem need more time to collect enough data.

The scientists working on the problem will never collect enough data.

There are some factors in the formula that can only ever be estimated.

Drake's equation is wrong because it does not give an accurate account.

Drake's equation is wrong because there is no evidence for alien life.

© OCR 2007

(i) Why could the value of N calculated from the equation above not be less than 1?
 Put a tick (✓) in the box next to the best answer.

It is not known how many stars have planets.

There is life on Earth.

There may be life on Mars.

There may be life outside of our solar system.

	-



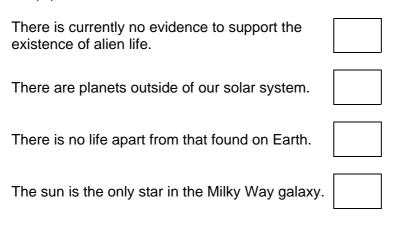


[2]



[1]

(b) Below are a set of statements relating to our current scientific understanding of the Universe.
 Put ticks (✓) in the boxes next to those statements that most scientists believe to be true.



[2]

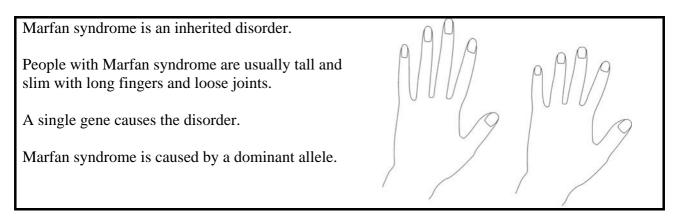
[Total: 5]

BLANK PAGE

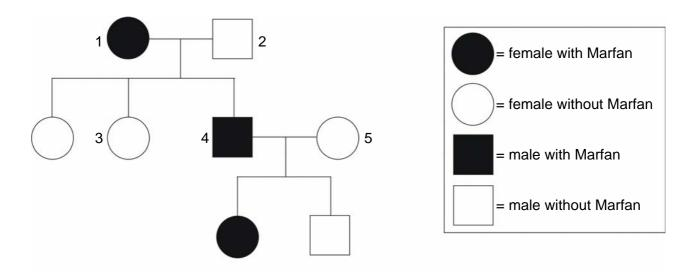
Question 4 starts on page 10

PLEASE DO NOT WRITE ON THIS PAGE

4 Look at the information on Marfan syndrome.



The diagram below shows a family tree.



- (a) Complete the table showing the alleles present for each person.
 - Use **A** to represent a dominant allele for Marfan syndrome **a** to represent a recessive allele for normal

The first one has been done for you.

individual	alleles
1	Aa
2	
3	
4	

(b) Look at the diagram opposite.

If individuals 4 and 5 have **another** child, what is the probability that it will have Marfan syndrome?

Put a tick (\checkmark) in the box next to the correct answer.

0%	
25%	
50%	
75%	
100%	

ſ	1	1

[Total: 6]

5 Read the following newspaper article.

Breast cancer is the most common cancer for women in the UK.

Up to a third of all cases are triggered by genetics. Two genes, BRCA1 and BRCA2, have already been identified which can significantly increase the risk of cancer if they mutate, but these genes only account for about 5% of breast cancer cases. Where breast cancer runs in a family, about one in five people has faulty BRCA1 and BRCA2 genes.

Researchers believe that there are possibly hundreds of unidentified natural variations in dozens of other genes which could each raise a person's risk of cancer by a tiny percentage. With new screening technology, British scientists are leading the way to discover which cocktails of genes carry the highest risk.

(a) Besides genetic factors, what else affects a woman's chance of getting breast cancer?

Put a tick (\checkmark) in the box next to the **best** answer in the list below.

whether her father had lung cancer	
environmental factors	
whether her mother had breast cancer	
ecological factors	

(b) Breast cancer runs in Jane's family. She writes a list of reasons for and against being screened for BRCA1 and BRCA2.

The lists show reasons for and against screening and Jane's conclusions.

Draw a straight line from each **reason** to its **conclusion**.

reason

conclusion

Only 5% of breast cancers are due to BRCA1 and BRCA2.

Genetic tests can give false results.

The result may affect her life insurance premiums.

She thinks genetic testing is unnatural.

So, it is better for no one to know.

So, it would be wrong to have a test.

So, there is a good chance her mother's cancer may not have a genetic cause.

So, tests aren't worth having.

[3]

[Total: 4]

- 6 Read these statements about genes and inheritance.
 - A Each person has two alleles for any gene. These can be the same or different.
 - **B** Genes occur in pairs in body cells. One gene comes from the mother's egg and one from the father's sperm.
 - **C** Some alleles are dominant, and some are recessive.
 - **D** Sexual reproduction produces a random selection of alleles.
 - **E** Only one dominant allele is needed to cause an effect.
 - **F** Two recessive alleles are needed to cause an effect.
 - **G** Humans are known to have at least 23688 different genes.

Choose from the statements above to answer the following questions.

Put the correct letter, A, B, C, D, E, F or G, in each space below.

(a) Which two statements explain why it is possible for two healthy parents to have a child with a disease caused by a recessive allele?

answer	and	[1	1
	 	 L -	4

(b) Which **one** statement explains why there are no carriers in genetic diseases caused by dominant alleles?

answer [1]

(c) Which three statements explain why offspring are only similar to their brothers or sisters and not exactly the same?

answer ______, _____ and _____[2]

[Total: 4]

BLANK PAGE

Question 7 starts on page 16

PLEASE DO NOT WRITE ON THIS PAGE

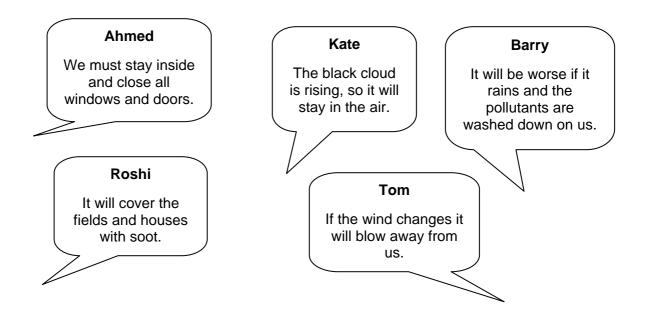
7 In December 2005, there was an explosion at Buncefield oil depot.

Large quantities of petrol and diesel oil caught fire.

The fire lasted several days, and a large cloud of black smoke drifted southwards.



Here is what five local people said about the smoke on the day of the explosion.



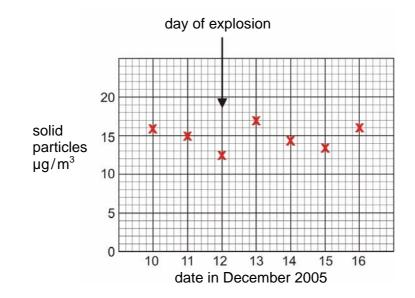
(a) Which two people have identified factors that might change the amount of local pollution?

(b) Which one person is referring to a correlation between a risk factor and an outcome?
 [1]

(c) The wind continued to blow towards the south.

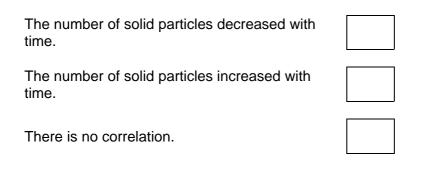
Measurements of solid particles in the air were taken at a monitoring station 20 miles south of Buncefield.

The daily mean values are shown in the graph below.



What correlation, if any, does the graph show between the number of solid particles in the air and the time after the explosion?

Put a tick (\checkmark) in the correct box.



[1]

[Total: 4]

8 This question is about cars.

An image has been removed due to copyright restrictions. Details: a clipart-style illustration of a car

(a) Many cars use petrol as a fuel. Petrol is a mixture of compounds of carbon and hydrogen.

What scientific term can be used to describe these compounds?

answer [1]

- (b) Car engines may pollute the air with carbon monoxide and nitrogen monoxide.
 - (i) Which of the statements, A, B, C or D, describes how carbon monoxide is made in a car engine?
 - A Carbon dioxide from the air reacts with carbon in the petrol.
 - **B** Carbon dioxide and oxygen from the air react with each other.
 - **C** Carbon in the petrol reacts with a limited supply of oxygen from the air.
 - **D** The petrol burns completely in oxygen from the air.

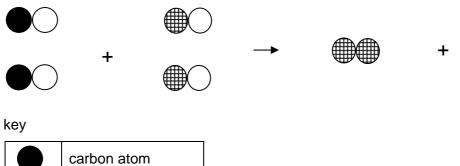
answer [1]

- (ii) Which of the statements, A, B, C or D, describes how nitrogen monoxide is made in a car engine?
 - A Nitrogen in the petrol reacts with oxygen in the air.
 - **B** Nitrogen and oxygen in the petrol react with each other.
 - **C** Oxygen in the petrol reacts with nitrogen in the air.
 - **D** Nitrogen and oxygen in the air react with each other.

answer [1]

(c) A catalytic converter removes carbon monoxide and nitrogen monoxide by reacting them together to make nitrogen and carbon dioxide.

The reaction is represented in the diagram, but carbon dioxide is missing.



		carbon atom
		nitrogen atom
$\left[\right]$)	oxygen atom

Complete the diagram above to show how **all** the atoms are rearranged during the chemical reaction.

- [2]
- (d) Some of the carbon dioxide made in car engines is removed from the air. Here are four suggestions about how carbon dioxide is removed from the air.

Put a tick (\checkmark) in the box next to **each** correct suggestion.

Some carbon dioxide is used by plants in	
photosynthesis.	

Some carbon dioxide is lost into space.

Some carbon dioxide is oxidised in the air.

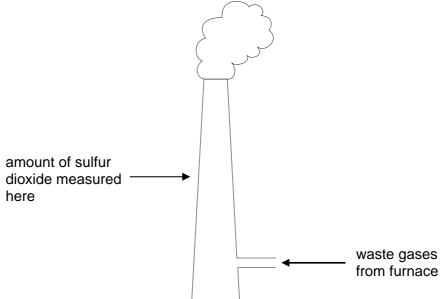
Some carbon dioxide dissolves in the oceans.

[1]

[Total: 6]

9 The sulfur dioxide released from power stations is measured by testing the gas going up the chimneys.

20



A power station uses natural gas as a fuel.

Scientists have begun to remove sulfur from natural gas before it is burned.

They want to know if their new technology is working.

The scientists tested the gas given off by the old fuel and the gas given off by the new fuel to see if there had been any change.

Here are the results.

amount of sulfur dioxide in the emitted gases (ppm)		
old fuel	new fuel	
170	120	
190	110	
155	125	
140	102	
180	110	

The mean value for the **old** fuel is **167** ppm.

(a) Work out the mean value for the **new fuel**.

answer _____ ppm [1]

(b) Write down the range of values for the new fuel.

answer _____ to ____ ppm [1]

(c) The data shows that there has been a change in the sulfur dioxide levels produced by the power station.

Here are five statements about the data.

Choose the **two** statements which provide the **best** evidence for this change.

Put ticks (\checkmark) in the boxes next to the two **best** answers.

The ranges of values for the old and	new fuels
do not overlap.	

The mean values are different.

The mean value from the new fuel is more than the mean value from the old fuel.

The range of values of the new fuel is less than the range for the old fuel.

The mean value of the new fuel is outside the range of the values for the old fuel.



[2]

[Total: 4]

END OF QUESTION PAPER

BLANK PAGE

PLEASE DO NOT WRITE ON THIS PAGE

BLANK PAGE

PLEASE DO NOT WRITE ON THIS PAGE

PLEASE DO NOT WRITE ON THIS PAGE

Acknowledgements: Q.3 article

These materials have been written by Lynda Dunlop as part of a Gatsby Teacher Fellowship, made possible by funding from Gatsby Technical Education Projects (GTEP). Responsibility for the materials lies with the author, and GTEP cannot accept any liability for the content of these materials or any consequences arising from their use.

Permission to reproduce items where third-party owned material protected by copyright is included has been sought and cleared where possible. Every reasonable effort has been made by the publisher (OCR) to trace copyright holders, but if any items requiring clearance have unwittingly been included, the publisher will be pleased to make amends at the earliest possible opportunity.

OCR is part of the Cambridge Assessment Group. Cambridge Assessment is the brand name of University of Cambridge Local Examinations Syndicate (UCLES), which is itself a department of the University of Cambridge.

© OCR 2007